#### **2018 Spring**

### "Advanced Physical Metallurgy"

### - Bulk Metallic Glasses -

03,21,2018

**Eun Soo Park** 

Office: 33-313

**Telephone: 880-7221** 

Email: espark@snu.ac.kr

Office hours: by appointment

### Chapter 1. Introduction Development of New Materials

- \* Search for new and advanced materials
- : addition of alloying elements, microstructural modification and by subjecting the materials to thermal, mechanical, or thermo-mechanical processing methods
- → Completely new materials
  - "Stronger, Stiffer, Lighter and Hotter..."

# Q1: What kind of new and advanced metallic materials were developed up to now?

: Superalloys, Metallic Glass (1960), Shape Memory Alloys (1963),

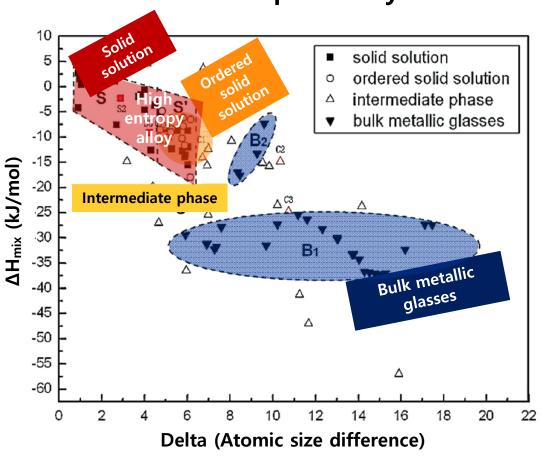
Quasi-crystal (1984), Gum Metal (2003), High Entropy Alloy (2004)

# Q2: What is the development strategy of completely new materials?

- a. Alloyed pleasures: Multi-metallic cocktails
- b. Synthesize metastable phases

#### a. Alloyed pleasures: Multi-metallic cocktails

#### **Multi-component system**



#### **High entropy alloy (HEA)**

- Multi-component systems consisting of more than five elements
- ► Small difference of atomic size ratio under 12%
- Almost zero value of heats of mixing among the three main constituent elements

#### **Bulk metallic glass (BMG)**

- multi-component systems consisting of more than three elements
- Significant difference in atomic size ratios above about 12% among the three constituent elements
  - Negative heats of mixing among the three main constituent elements

#### a. Alloyed pleasures: Multi-metallic cocktails

#### b. Synthesize metastable phases

TABLE 1.1

Departure from Equilibrium Achieved in Different Nonequilibrium Processing Methods

	Effective Quench Rate (K s <sup>-1</sup> ), Ref. [25]	Maximum Departure from Equilibrium (kJ mol <sup>-1</sup> )	
Technique		Ref. [28]	Refs. [29,30]
Solid-state quench	103	_	16
Rapid solidification processing	$10^5 - 10^8$	2–3	24
Mechanical alloying	_	30	30
Mechanical cold work	_	_	1
Irradiation/ion implantation	$10^{12}$	_	30
Condensation from vapor	1012		160

#### a. Alloyed pleasures: Multi-metallic cocktails

#### b. Synthesize metastable phases

**TABLE 1.1**Departure from Equilibrium Achieved in Different Nonequilibrium Processing Methods

	Effective Quench Rate (K s <sup>-1</sup> ), Ref. [25]	Maximum Departure from Equilibrium (kJ mol <sup>-1</sup> )	
Technique		Ref. [28]	Refs. [29,30]
Solid-state quench	$10^{3}$	—	16
Rapid solidification processing	$10^5 - 10^8$	2-3	24
Mechanical alloying	_	30	30
Mechanical cold work	_		1
Irradiation/ion implantation	$10^{12}$	_	30
Condensation from vapor	1012	_	160

**Bulk sample: rod** 

## Injection casting

- Simple casting method for preparing bulk samples
- Cooling medium :
   Cu mold with water cooling
- Max. cooling rate for rod sample with

D=5mm: ~10 K/s

 $D=3mm : \sim 10^2 \text{ K/s}$ 



#### a. Alloyed pleasures: Multi-metallic cocktails

### **b.** Synthesize metastable phases

TABLE 1.1

Departure from Equilibrium Achieved in Different Nonequilibrium Processing Methods

	Effective Quench Rate (K s <sup>-1</sup> ), Ref. [25]	Maximum Departure from Equilibrium (kJ mol <sup>-1</sup> )	
Technique		Ref. [28]	Refs. [29,30]
Solid-state quench	103	_	16
Rapid solidification processing	$10^5 - 10^8$	2–3	24
Mechanical alloying	_	30	30
Mechanical cold work	_	_	1
Irradiation/ion implantation	$10^{12}$	_	30
Condensation from vapor	1012		160

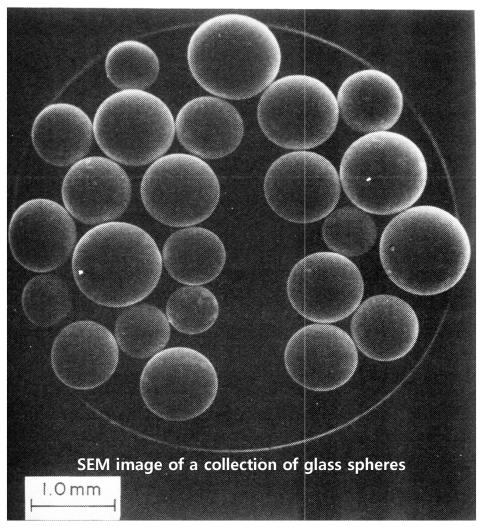
### 1.3 Rapid Solidification Processing (RSP)

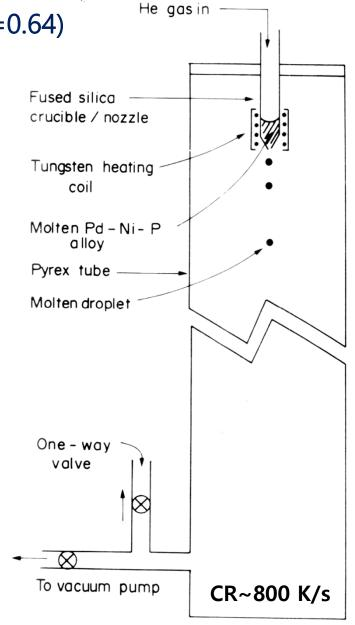
- 1. *Droplet methods*: In this group of methods, a molten metal is atomized into small droplets, and these are allowed to solidify either in the form of splats (on good thermally conducting substrates, e.g., as in "gun" quenching) or by impinging a cold stream of air or an inert gas against the molten droplets (as, for example, in atomization solidification).
- Jet methods: In these methods, a flowing molten stream of metal is stabilized so that it solidifies as a continuous filament, ribbon, or sheet in contact with a moving chill surface (e.g., chill block melt spinning and its variants).
  - A typical solidification rate for a foil of 50 um thickness is about  $10^6$  K/s.
- Surface melting technologies: These methods involve rapid melting at the surface of a bulk metal followed by high rates of solidification achieved through rapid heat extraction into the unmelted block (laser surface treatments).

### **Bulk formation of metallic glass**

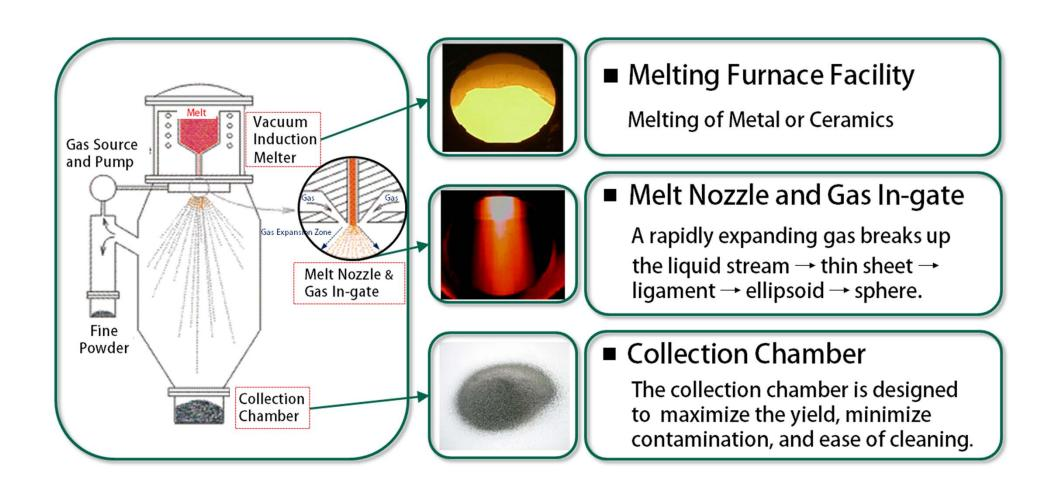
► First bulk metallic glass: Pd<sub>77.5</sub>Cu<sub>6</sub>Si<sub>16.5</sub> (T<sub>rg</sub>=0.64)

By droplet quenching (CR~800 K/s)





#### **Gas Atomization**




### 1.3 Rapid Solidification Processing (RSP)

- 1. Droplet methods: In this group of methods, a molten metal is atomized into small droplets, and these are allowed to solidify either in the form of splats (on good thermally conducting substrates, e.g., as in "gun" quenching) or by impinging a cold stream of air or an inert gas against the molten droplets (as, for example, in atomization solidification).
- 2. Jet methods: In these methods, a flowing molten stream of metal is stabilized so that it solidifies as a continuous filament, ribbon, or sheet in contact with a moving chill surface (e.g., chill block melt spinning and its variants).
  - A typical solidification rate for a foil of 50 um thickness is about  $10^6$  K/s.
- Surface melting technologies: These methods involve rapid melting at the surface of a bulk metal followed by high rates of solidification achieved through rapid heat extraction into the unmelted block (laser surface treatments).

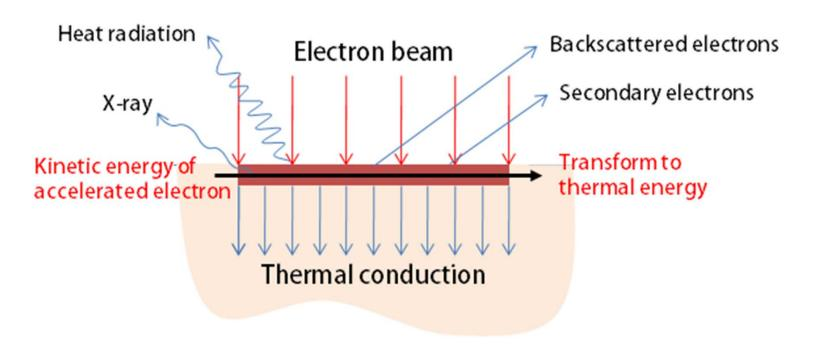
### **Glass formation**: Rapid quenching of liquid phase

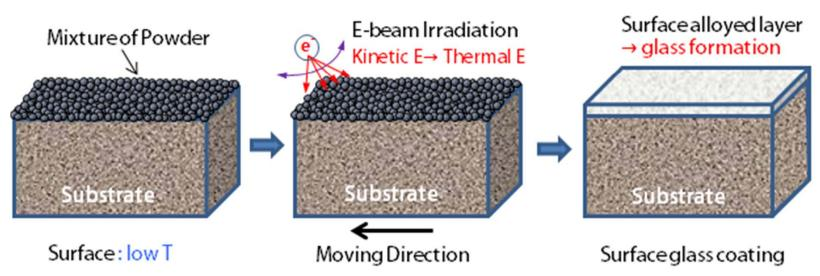
▶ 1969 Ribbon type with long length using melt spinner: FePC, FeNiPB alloy



### 1.3 Rapid Solidification Processing (RSP)

- 1. Droplet methods: In this group of methods, a molten metal is atomized into small droplets, and these are allowed to solidify either in the form of splats (on good thermally conducting substrates, e.g., as in "gun" quenching) or by impinging a cold stream of air or an inert gas against the molten droplets (as, for example, in atomization solidification).
- Jet methods: In these methods, a flowing molten stream of metal is stabilized so that it solidifies as a continuous filament, ribbon, or sheet in contact with a moving chill surface (e.g., chill block melt spinning and its variants).
  - A typical solidification rate for a foil of 50 um thickness is about  $10^6$  K/s.
- Surface melting technologies: These methods involve rapid melting at the surface of a bulk metal followed by high rates of solidification achieved through rapid heat extraction into the unmelted block (laser surface treatments).





#### a. Alloyed pleasures: Multi-metallic cocktails

#### b. Synthesize metastable phases

TABLE 1.1

Departure from Equilibrium Achieved in Different Nonequilibrium Processing Methods

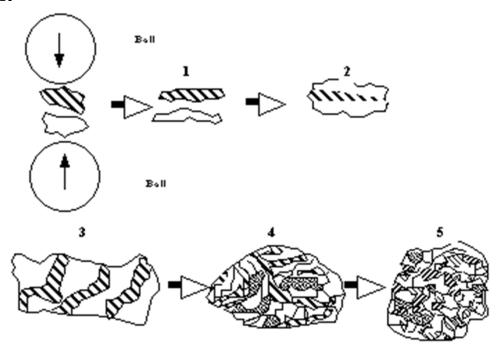
	Effective Quench Rate (K s <sup>-1</sup> ), Ref. [25]	Maximum Departure from Equilibrium (kJ mol <sup>-1</sup> )	
Technique		Ref. [28]	Refs. [29,30]
Solid-state quench	103	_	16
Rapid solidification processing	$10^5 - 10^8$	2–3	24
Mechanical alloying	_	30	30
Mechanical cold work	_		1
Irradiation/ion implantation	$10^{12}$	_	30
Condensation from vapor	1012		160

### 1.4 Mechanical Alloying

Mechanical alloying takes place via repeated plastic deformation, fracturing, and cold welding of powder particles in a high-energy ball mill.

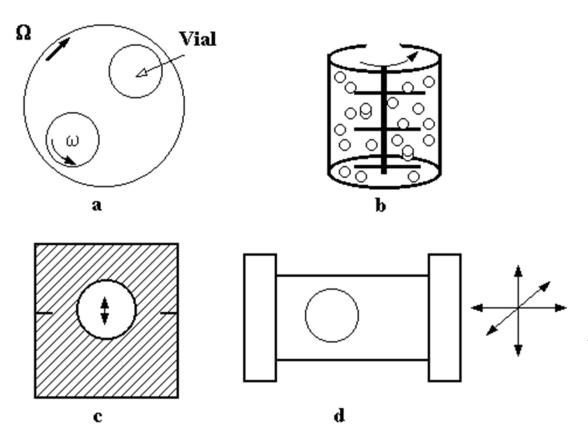
It is a method that can produce extremely <u>small grain size</u> (to below 10 nm), <u>metastable phases</u> (both crystalline and amorphous), and high <u>concentration of lattice defects.</u>

The figure below is a very schematic representation of the process in a <u>mixture of two ductile materials.</u> Notice the formation of layers that get randomized later.



### The equipment of mechanical alloying

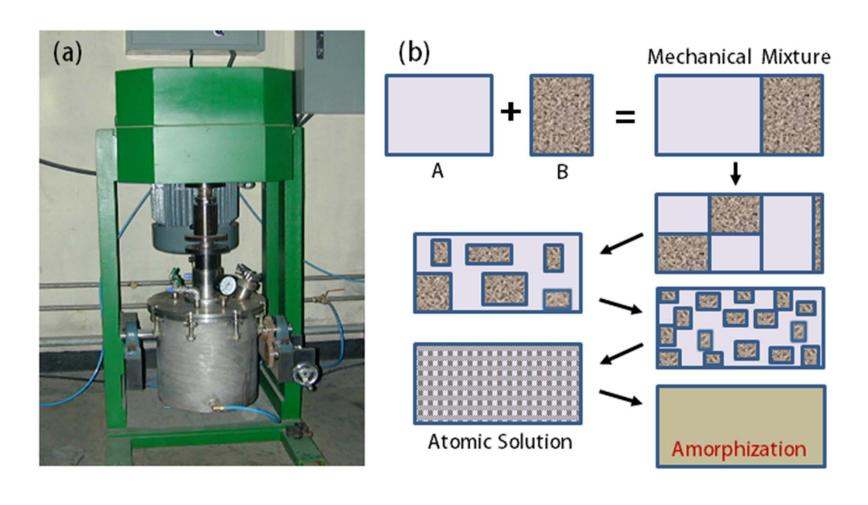
Ball mills produce a mixture of impact and shearing/friction between the balls producing the mixing/alloying needed.



Planetary mills and attritors produce more friction, the dominant form of action in vibratory and shaker mills is impact/compression.

Available mills range from small laboratory versions to large industrial mills.

### Mechanical Alloying/ Milling



- \* Produce equilibrium alloys & non-equilibrium phase such as supersaturated solid solution, metastable intermediated phases, quasicrsytalline alloys, nanostructured materials and metallic glasses starting from blended elemental powders at low temperature
- → Thin lamella + small rise in the temperature
- → increased diffusivity (due to the presence of a high concentration of crystal defects)
- → allows the blended elemental particles to alloy with each other at room or near-room temperature
- → a variety of constitutional and microstructural changes
   : In fact, all the non-equlibrium effects achieved by RSP of metallic
   melts have also been achieved in mechanically alloyed powders.
- → <u>consolidated to full density by conventional or advanced methods</u> such as vacuum hot pressing, hot extrusion, hot isostatic pressing, or shock consolidation, or combinations of these and <u>obtain bulk samples</u>

#### a. Alloyed pleasures: Multi-metallic cocktails

#### b. Synthesize metastable phases

TABLE 1.1

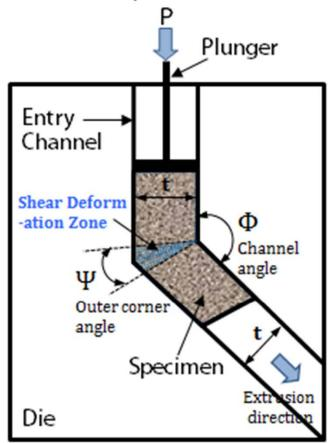
Departure from Equilibrium Achieved in Different Nonequilibrium Processing Methods

	Effective Quench Rate (K s <sup>-1</sup> ), Ref. [25]	Maximum Departure from Equilibrium (kJ mol <sup>-1</sup> )	
Technique		Ref. [28]	Refs. [29,30]
Solid-state quench	103	_	16
Rapid solidification processing	$10^5 - 10^8$	2–3	24
Mechanical alloying	_	30	30
Mechanical cold work	_	_	1
Irradiation/ion implantation	1012	_	30
Condensation from vapor	1012		160

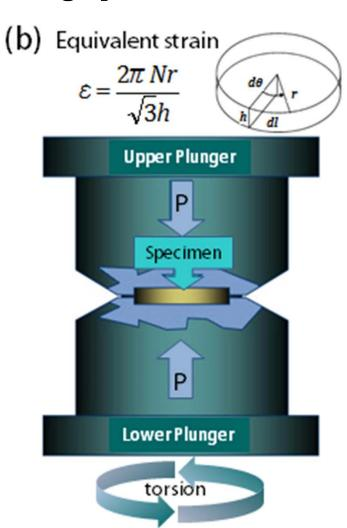
#### \* Severe Plastic Deformation:

#### **Equal channel angular pressing, ECAP**

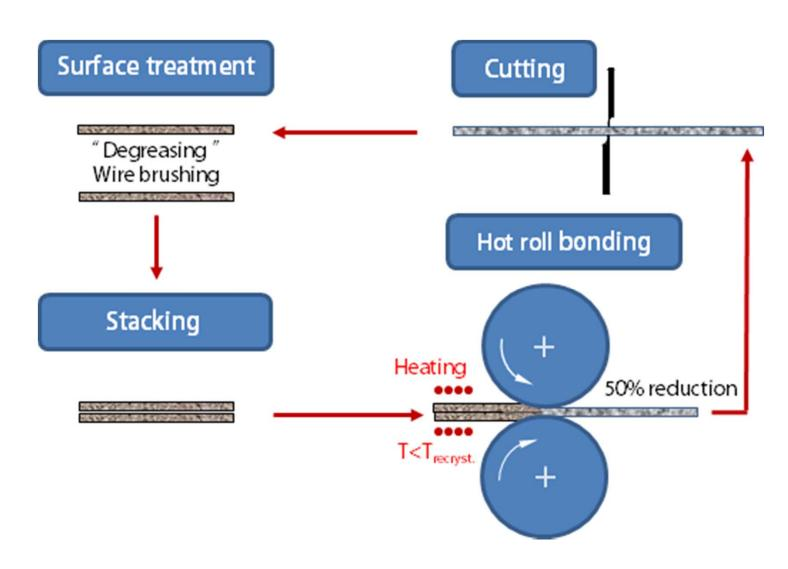
(a) Uniform simple shear deformation



#### **High-pressure torsion**



### \* Accumulative Rolling Bonding




#### a. Alloyed pleasures: Multi-metallic cocktails


#### b. Synthesize metastable phases

TABLE 1.1

Departure from Equilibrium Achieved in Different Nonequilibrium Processing Methods

	Effective Quench Rate (K s <sup>-1</sup> ), Ref. [25]	Maximum Departure from Equilibrium (kJ mol <sup>-1</sup> )	
Technique		Ref. [28]	Refs. [29,30]
Solid-state quench	103	_	16
Rapid solidification processing	$10^5 - 10^8$	2–3	24
Mechanical alloying	_	30	30
Mechanical cold work	_	_	1
Irradiation/ion implantation	$10^{12}$	_	30
Condensation from vapor	1012		160





#### a. Alloyed pleasures: Multi-metallic cocktails

#### b. Synthesize metastable phases

TABLE 1.1

Departure from Equilibrium Achieved in Different Nonequilibrium Processing Methods

	Effective Quench Rate (K s <sup>-1</sup> ), Ref. [25]	Maximum Departure from Equilibrium (kJ mol <sup>-1</sup> )	
Technique		Ref. [28]	Refs. [29,30]
Solid-state quench	$10^{3}$	_	16
Rapid solidification processing	$10^5 - 10^8$	2–3	24
Mechanical alloying	_	30	30
Mechanical cold work	_	_	1
Irradiation/ion implantation	$10^{12}$	_	30
Condensation from vapor	1012	_	160

#### Chemical vapor deposition Sputtering substrate (b) e.g. $3 SiH_4 + 4 NH_3 \rightarrow Si_3N_4 + 12 H_2$ (a) condensation ∆d~very small vapor atoms Substrate Capacitance Cathode Manometer (Water cooled) evaporation source **\*\*\*\*\*\*\*** Heating: resistance heating Precursor gas Pumping (Joule effect) Matching Vacuum chamber network (c) (d) Inert gas RF power Vacuum Chamber Electrode Substrate Pump Ar+ Plasma Neutral target atom Target Viewport Substrate Electrode (Hot chuck) DC Power Ar gas Vacuum pump

Electron beam evaporation

Ion implantation

#### a. Alloyed pleasures: Multi-metallic cocktails

#### b. Synthesize metastable phases

TABLE 1.1

Departure from Equilibrium Achieved in Different Nonequilibrium Processing Methods

	Effective Quench Rate (K s <sup>-1</sup> ), Ref. [25]	Maximum Departure from Equilibrium (kJ mol <sup>-1</sup> )	
Technique		Ref. [28]	Refs. [29,30]
Solid-state quench	103	_	16
Rapid solidification processing	$10^5 - 10^8$	2–3	24
Mechanical alloying	_	30	30
Mechanical cold work	_	_	1
Irradiation/ion implantation	$10^{12}$	_	30
Condensation from vapor	1012		160

### **Bulk Metallic Glass**

### Chapter 2. Metallic Glass

### What is an Amorphous Materials?

• Amorphous – from the Greek for "without form" not to materials that have no shape, but rather to materials with no particular structure

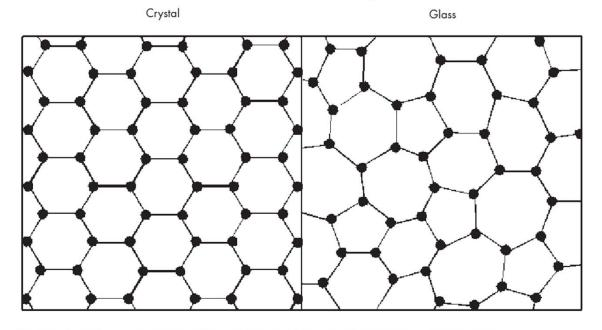



Figure 1. Schematic Illustration of the Structures of Crystals and Glasses.

closely packed and chemically bonded solid ~ elastic response to shear stress

### Structure of crystals, liquids and glasses

**Crystals** 

Liquids, glasses



- periodic
- grain boundaries

- amorphous = non-periodic
- no grain boundaries

<sup>\*</sup> Each atom in the noncrystalline solid will have different nearest neighbors and CNs. But, it can be safely sated that the nearest neighbor distances are longer and the CNs smaller in a noncrsytalline solid in comparison to its crystal counterpart.

### X-ray or Neutron results

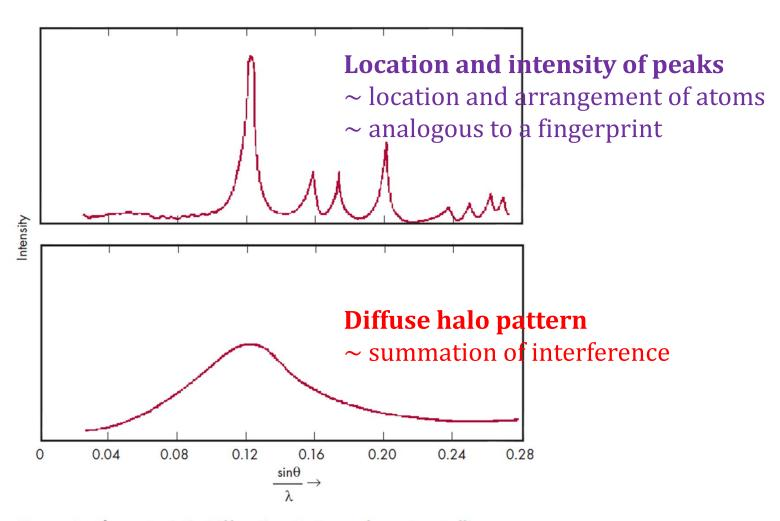
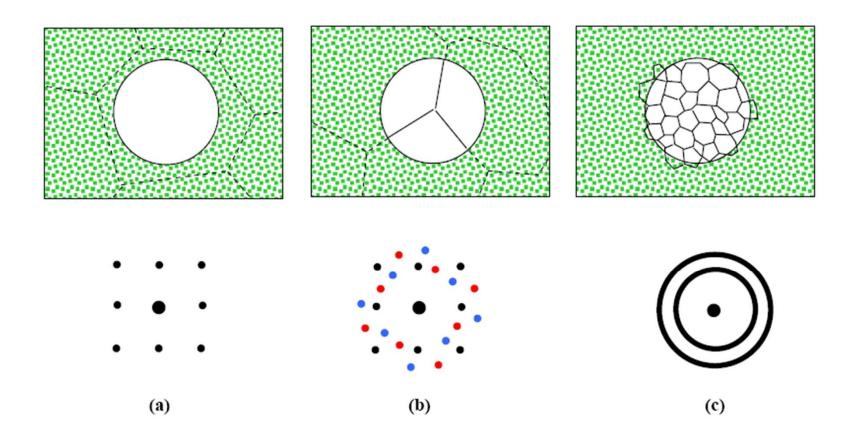


Figure 3. Characteristic Diffraction Patterns from Crystalline Material (Top) and Amorphous Material (Bottom).

### Electron Diffraction Pattern--Spot to Ring




### Amorphous materials

Diffused ring pattern


Reflecting the short range ordered structure

Often seen at contamination layer or on carbon

support film



### TEM results\_Zr-based BMGs




### TEM results for Nd<sub>30</sub>Zr<sub>30</sub>Al<sub>10</sub>Co<sub>30</sub> alloy

 $\begin{matrix} Nd_{60}Al_{10}Co_{30} \\ 2.91 \text{ Å} \end{matrix}$ 

 $Nd_{30}Zr_{30}Al_{10}Co_{30}$ 2.37 Å, 2.99 Å

 $\begin{aligned} \mathbf{Zr}_{60}\mathbf{Al}_{10}\mathbf{Co}_{30} \\ \mathbf{2.40}\ \mathring{\mathbf{A}} \end{aligned}$ 



**SADP** and **Dark-field TEM** image

### Classification of materials with structure

Perfect crystal → disorder → quasicrystal → amorphous

: unit cell : underlying perfect ex) icosahedral phase crystalline lattice ordering

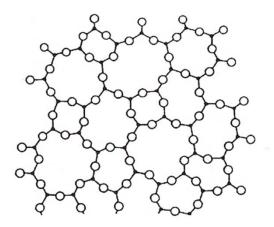
(a), (b), (c), (d) ex) icosahedral glass

Spin disorder Vibrational disorder

- (a) Topological disorder: various defects
- (c) Substitutional disorder: Solid solution vs intermetallic compounds

**⇒** Hume-Rothery Empirical Rules for Alloys

# \* Four types of disorder



#### a) Topological (or geometric) disorder

: no translational order at all

: but some degree of short range ordering

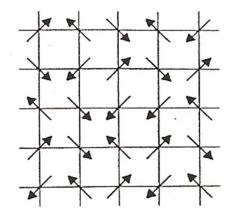


#### c) Substitutional disorder

: metallic alloy

: solid solution


: underling perfect crystalline lattice



#### b) Spin disorder

: spin (or magnetic moment) exhibits random orientation.

: underlying perfect crystalline lattice



#### d) Vibrational disorder

at any finite temperature the random motion of atoms about their equilibrium position destroys the perfect periodicity

### Classification of materials with structure

Perfect crystal → disorder → quasicrystal → amorphous

: unit cell : underlying perfect ex) icosahedral phase crystalline lattice ordering

(a), (b), (c), (d) ex) icosahedral glass

Spin disorder Vibrational disorder

- (a) Topological disorder: various defects
- (c) Substitutional disorder: Solid solution vs intermetallic compounds

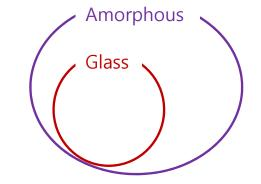
**⇒** Hume-Rothery Empirical Rules for Alloys

### 2.3 differences between Amorphous Alloys and Metallic Glasses

Non-crystalline solid : Amorphous solid vs Glass

*Glass* is any noncrystalline solid obtained by continuous cooling from the liquid state, and *amorphous solid* is any noncrystalline material obtained by any other method, except by continuous cooling from the liquid state.

\* presence of a glass transition temperature,  $T_{\rm g}$ .



Exception: In the case of bulk metallic glasses (BMGs), there is usually a large supercooled liquid region,  $\Delta T_{\rm x} = T_{\rm x} - T_{\rm g}$ , and in such cases it is relatively easy to locate the  $T_{\rm g}$ . But, there are instances even in the case of BMGs, which exhibit a very large  $\Delta T_{\rm x}$  value, but the presence of  $T_{\rm g}$  could not be clearly identified. For example, an Nd<sub>70</sub>Fe<sub>20</sub>Al<sub>10</sub> ternary alloy melt could be cast into a 7 mm diameter glassy rod, but the DSC curves did not indicate the presence of a  $T_{\rm g}$  [14].

Angell [15] mentions that the presence of  $T_g$  is not essential for a material to be called a glass!

### **Fundamentals of the Glass Transition**

If liquid is cooled, two events can occur.

1) Crystallization (solidification at  $T_{m,p}$ )

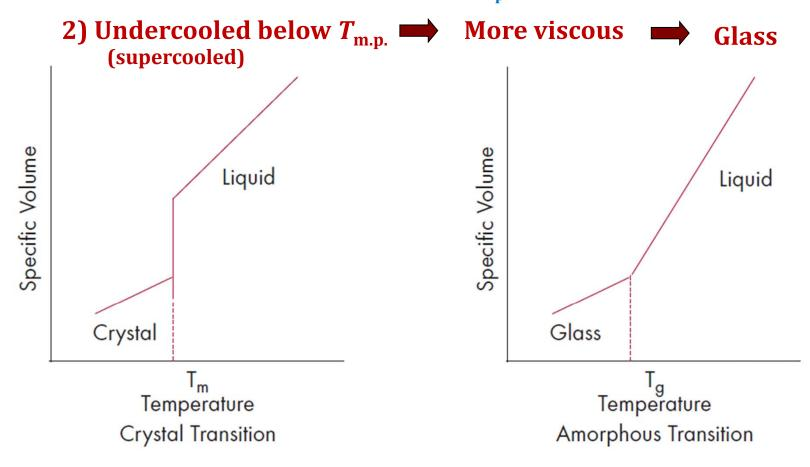


Figure 4. Liquid-Crystalline Solid Transition (Left) and Liquid-Glass Transition (Right).

### **Fundamentals of the Glass Transition**

### Melting and Crystallization are Thermodynamic Transitions

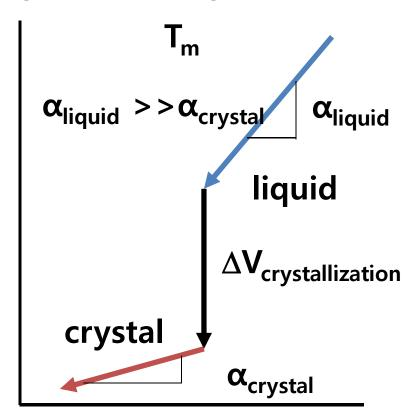
- Discontinuous changes in structure and properties at T<sub>m</sub>
- Structures are thermodynamically controlled and described by the
- Phase Diagram
- $T_{\rm melting}$  and  $T_{\rm liquidus}$  have fixed and specific values, 1710 °C for  $\rm SiO_2$  , for example

#### The Glass Transition is a Kinetic Transition

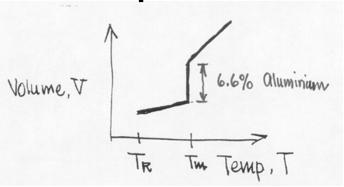
- Continuous changes in structure and properties near  $T_{\rm g}$
- Structure and properties are continuous with temperature
- Structures and properties can be changed continuously by changing the kinetics of the cooled or reheated liquid

# **Crystallization is Controlled by Thermodynamics**

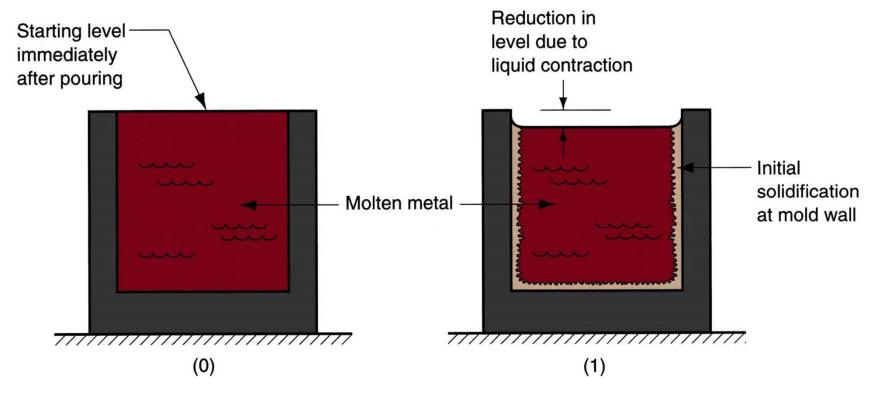
- Volume is high as a hot liquid
- Volume shrinks as liquid is cooled
- At the melting point, T<sub>m</sub>, the liquid crystallizes to the thermodynamically stable crystalline phase
- More compact (generally)
   crystalline phase has a smaller volume
- The crystal then shrinks as it is further cooled to room temperature
- Slope of the cooling curve for liquid and solid is the thermal expansion coefficient, α



## **Temperature**

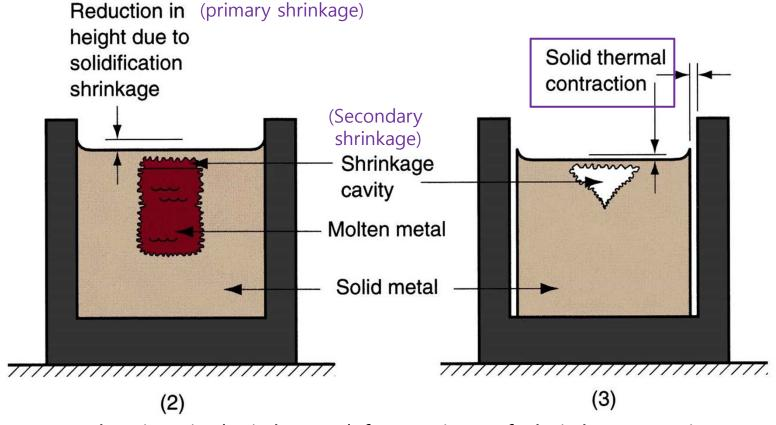


# Shrinkage in Solidification and Cooling



\* Shrinkage of a cylindrical casting during solidification and cooling: (0) starting level of molten metal immediately after pouring; (1) reduction in level caused by liquid contraction during cooling (dimensional reductions are exaggerated for clarity).

# Shrinkage in Solidification and Cooling



\* (2) reduction in height and formation of shrinkage cavity caused by solidification shrinkage; (3) further reduction in height and diameter due to thermal contraction during cooling of solid metal (dimensional reductions are exaggerated for clarity).

### Shrinkage effect

## \* Formation of Voids during solidification

#### **Central shrinkage:**

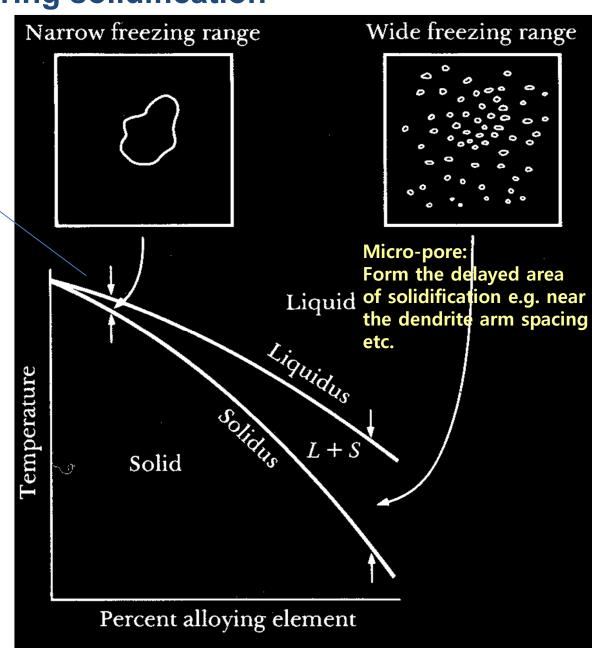
조성 변화가 크지 않은 주물의 응고 시 주로 응고수축, ΔV 에 의해 발생 하는 주물 중심부에 발생

#### **Dispersed Micro-Pore:**

상당히 넓은 범위에 분산된 미소기공

외부수축 (몰드 주위) 및 1차수축공 (표면) 을 제외하면, 이러한 수축공 결함은 주로 기포 결함임

기포 내에는 철합금에서는 CO, 질소, 산소, 수소 등이, 동합금에서는 수소, 산소, 알루 미늄 합금에서는 수소 등의 가스가 존재



# Shrinkage in Solidification and Cooling

- Can amount to 5-10% by volume
- Gray cast iron expands upon solidification due to phase changes
- Need to design part and mold to take this amount into consideration

TABLE 5.1

Metal or allov	Volumetric solidification contraction (%)	Metal or alloy	Volumetric solidification contraction (%)
Aluminum	6.6	70%Cu-30%Zn	4.5
Al-4.5%Cu	6.3	90%Cu-10%A1	4
Al-12%Si	3.8	Gray iron	Expansion to 2.5
Carbon steel	2.5-3	Magnesium	4.2
1% carbon steel	4	White iron	4-5.5
Copper	4.9	Zinc	6.5

Source: After R. A. Flinn.

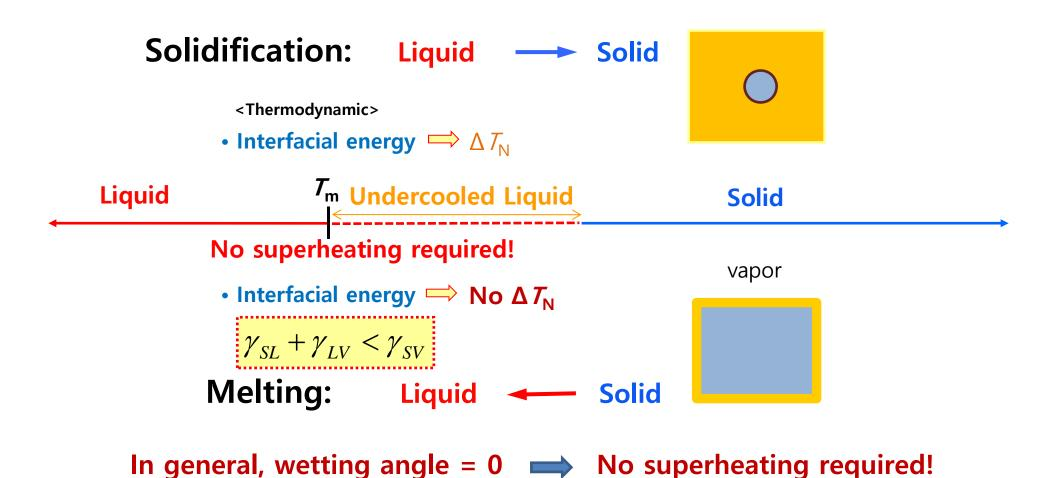
ex) Al-Si eutectic alloy (casting alloy)→ volumetric solidification contraction of Al substitutes volumetric solidification expansion of Si.

**Cast Iron:** Fe + Carbon (~ 4%) + Si (~2%)

→ precipitation of graphite during solidification reduces shrinkage.

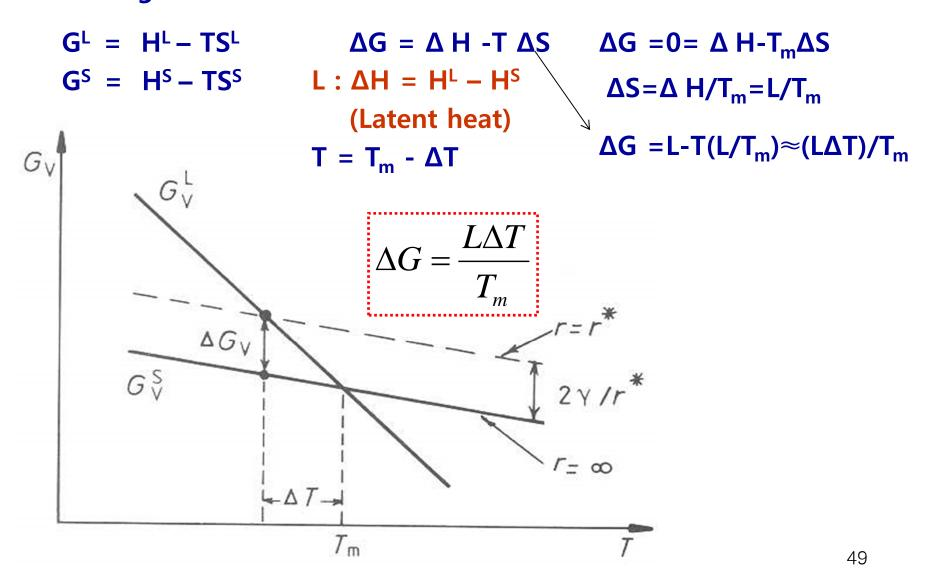
<sup>\*</sup> Volumetric solidification expansion:  $H_2O$  (10%), Si (20%), Ge

# Melting and Crystallization are Thermodynamic Transitions



# **Homogeneous Nucleation**

### **Driving force for solidification**



\* Quasi-chemical approach

$$\gamma_{SL} + \gamma_{LV} < \gamma_{SV}$$

- Solid: force between pairs of atoms
  - → vaporize: break all "pairwise" bonds

For, example: Copper (Cu)

**Vaporization** 

**Melting** 

Heat of vaporization 80 Kcal/mole vs Heat of fusion 3.1 Kcal/mole



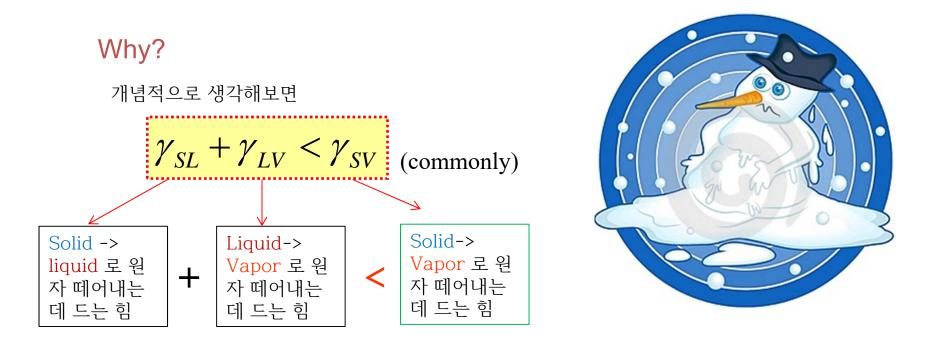
25 times  $\rightarrow 1/25$  broken

Melting: each bond is replaced by one with 4 percent less E, although bond energy of liquid is changed by the positions.

→ Heat of fusion during melting: need to generate weaker liquid bonds

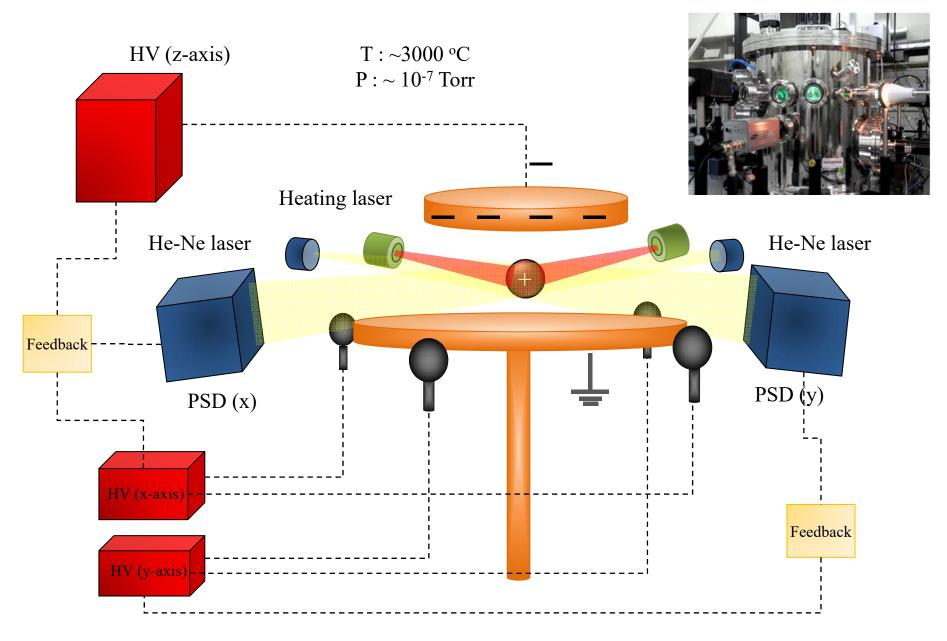
# 4.1.4. Nucleation of melting

Although nucleation during solidification usually requires some undercooling, melting invariably occurs at the equilibrium melting temperature even at relatively high rates of heating.

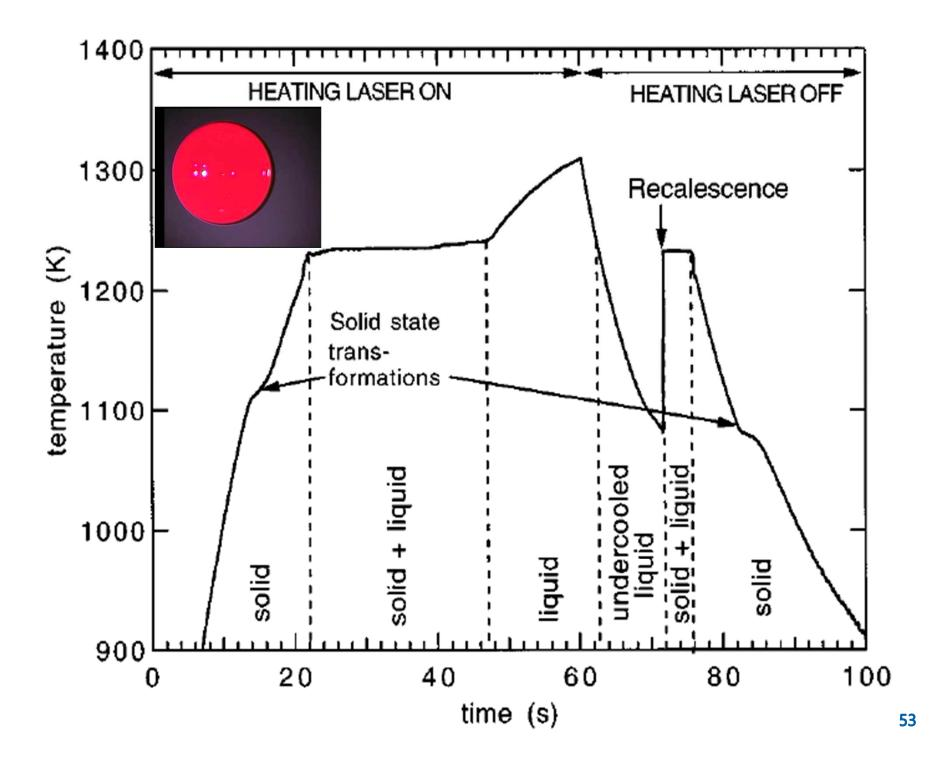


In general, wetting angle = 0 No superheating required!

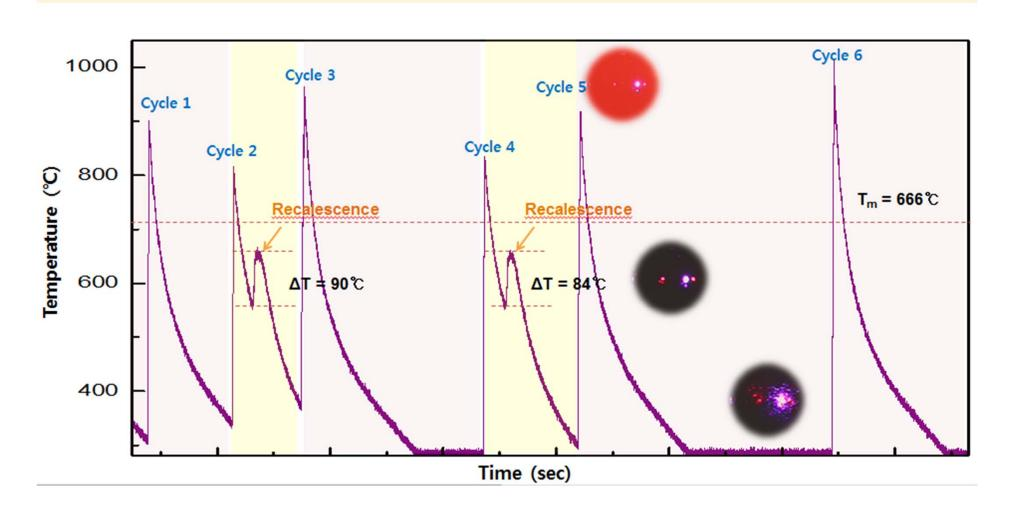
## Electrostatic levitation in KRISS



KRISS material: Dr. G.W.Lee



# Cyclic cooling curves in ESL



### **Fundamentals of the Glass Transition**

If liquid is cooled, two events can occur.

1) Crystallization (solidification at  $T_{m,p}$ )

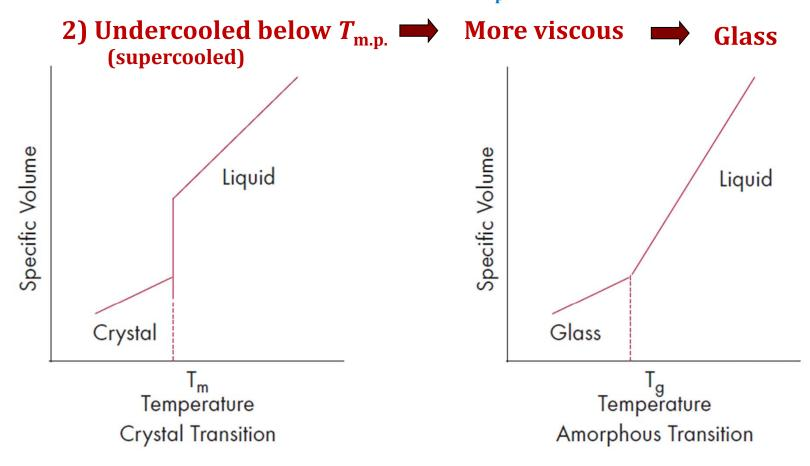


Figure 4. Liquid-Crystalline Solid Transition (Left) and Liquid-Glass Transition (Right).