2.8 Direct Shear Test

- A test to determine the shearing characteristics of soils. (Based on stress states on failure plane)
- The shear strength parameters, c' and ϕ' (based on Mohr-Coulomb failure criteria ($s = c' + (\sigma \Delta u)tan\phi'$)) can be easily determined.

1) Test conditions and procedures

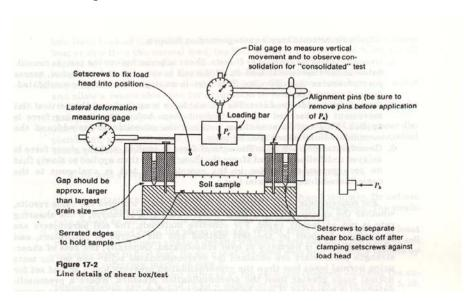


Fig. 17-2

- i) Apply the desired vertical load (normal force) P_{ν} and measure the vertical displacements (with time).
- ii) Start horizontal loading at a constant displacement rate and measure horizontal load (shearing force) P_h , horizontal displacement (shear displacement), and vertical (volume change) displacement.
- iii) Repeat i) ii) for additional samples at different values of P_{ν} . (At least, 3 tests are required to compute c' and ϕ')

- For cohesionless soils, it is reasonable to assume "drained" condition, due to short drainage path and very permeable property of sample at normal displacement rate (thickness of sample = 20 to 25 mm).
- For cohesive soils, drained condition can be simulated with low strain rate while undrained condition can be simulated with high strain rate.

_

3) Typical test results

$$\sigma_n = P_v / A$$
 and $s = P_h / A$

where A is the nominal area of the sample (or of the shear box).

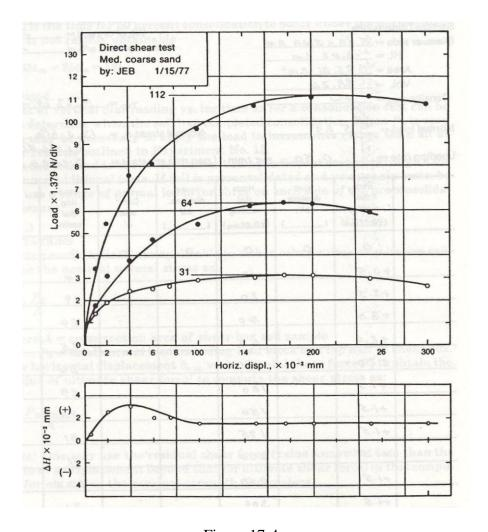
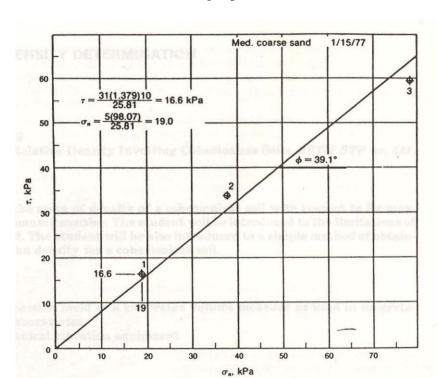


Figure 17-4



- Graphical determination of shear strength parameters

Figure 17-5

- A small "apparent cohesion" (less than 10 – 15 kPa) should be neglected.

4) Advantages

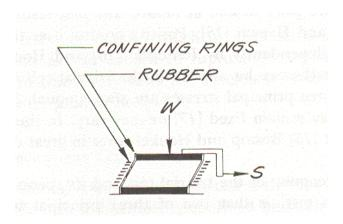
- i) It is easy and simple to perform the tests and interpret test results.
- ii) Drainage path is short. The time for consolidation is relatively short.
- iii) The direct-shear machine is quite adaptable to electronic readout equipment.

5) Disadvantages and limitations

- i) Cannot control drainage and thus cannot measure volume change or pore pressure.
- ii) The area of sample changes as the test progresses.
- iii) The failure surface is predetermined as a plane.

- iv) The shearing stress is not uniformly distributed over the failure plane.
- v) The test uses a small sample so that preparation errors can become relatively important.
- vi) Values of deformation modulus (E_s or G_s) cannot be determined.

6) Direct Simple Shear Test



- i) The Direct simple shear uses a closed shear box fixed at the base with the top free to translate under a horizontal force. The shear box may
 - a) Use hinged sides.
 - b) Use a wire-reinforced rubber membrane for the sides.
- ii) Direct simple shear test simulates the pure shear condition.
- iii) Drainage condition can be controlled (partly).
- iv) Cyclic stresses can be applied. \Rightarrow Particular application in liquefaction studies.